Church Center Directory Setup

Step 1: Download the App

- Go to the App Store (iPhone) or Google Play Store (Android)
- Search for Church Center
- Download and open the app

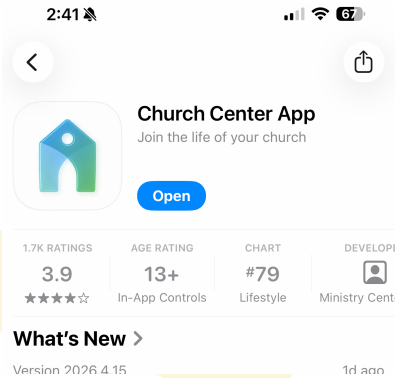

Step 2: Find Our Church

- Tap Get Started
- The app may ask for your location
  * You can allow it, or skip it
- Search for our church name
- Select it from the list



Step 3: Log In

- Tap Log In
- Enter your phone number or email
- Enter the verification code sent to you

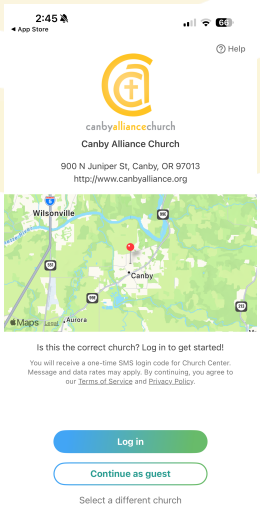

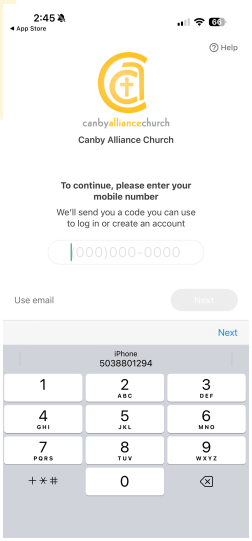

Step 4: Open the Directory

- Tap Directory at the app on bottom of the screen
- Tap "**Share Now**" if you haven't already

* If you can't access the directory let Ryan, Josh or Melinda know and we will invite you.

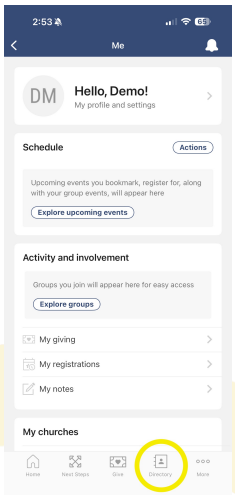

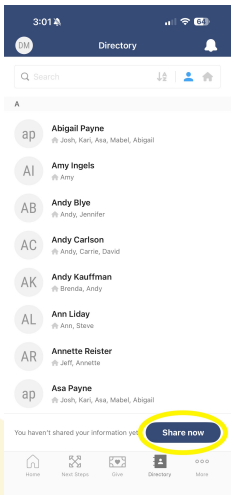

Step 5: Edit Your Profile

- Search for your name
- Tap on your profile
- Tap Edit on top right of screen (or the settings/gear icon)

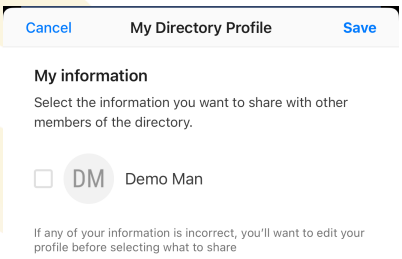

Step 6: Choose What to Share

You'll see options to share your:

- Name
- Photo
- Email
- Phone number
- Address
- Household members and their information

✔ Check what you want people to see

✖Uncheck anything you want to keep private

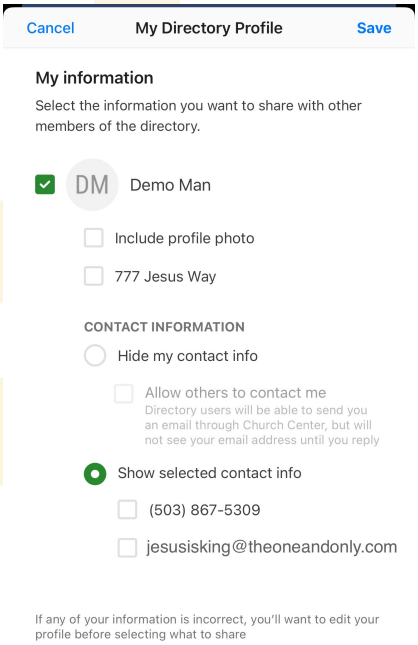

Thanks for connecting with us!